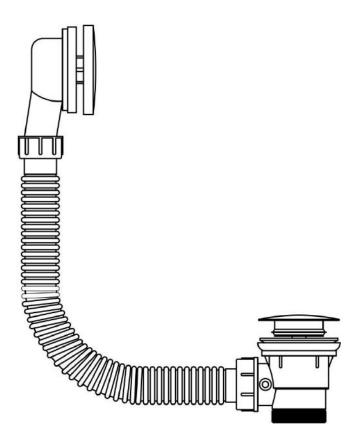
# USER MANUAL

Thank you for choosing Better Bathrooms. Please read this manual before installing your product and keep for future reference.



# Product

ARIMB021 - Matt Black Bath Waste and Overflow ARIBB022 - Brushed Brass Bath Waste and Overflow CHBAW001 - Chrome Bath Waste and Overflow ARIMW007 - Matt White Bath Waste and Overflow ARIVRG007 - Vapour Rose Gold Bath Waste and Overflow



- Single-person assembly
- We always recommend using professional tradespeople to install your product

V2\_7/9/2022

## **Congratulations on your purchase**

And welcome to our growing gang of savvy shoppers

We're on a mission to bring you extraordinary bathroom products, for less. From modern to traditional style ceramics, plus the gorgeous fixtures, fittings and furniture to match. So, you can fall in love with your space every single day.

As one of the UK's largest independent bathroom stores, we've received countless awards; including the National Business Awards UK, the Digital Entrepreneur Awards and being placed on The Sunday Times Fast Track 100.

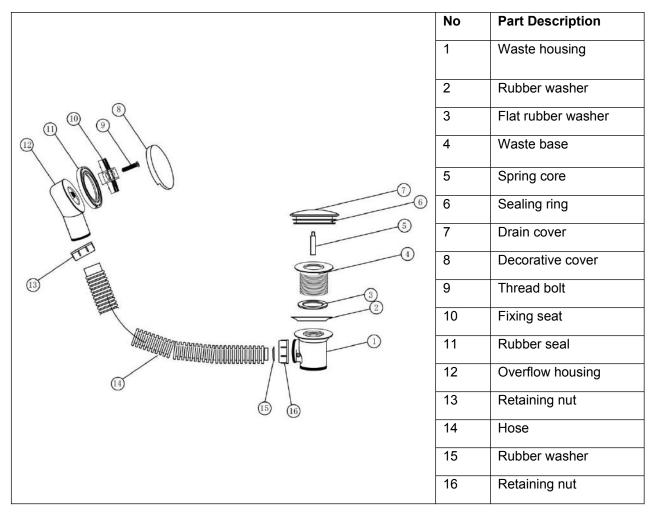
We hope your new product goes above and beyond your expectations. However, should any problems occur, please:

- log in to your account and contact our customer services team via your self-serve portal – <u>betterbathrooms.com/CustomerAccount/Login</u>
- contact us via betterbathrooms.com/content/contact-us

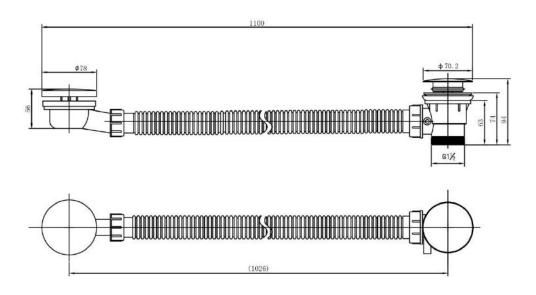
#### Important information

- Please read these instructions thoroughly and retain for future reference
- •

# Parts / Diagrams



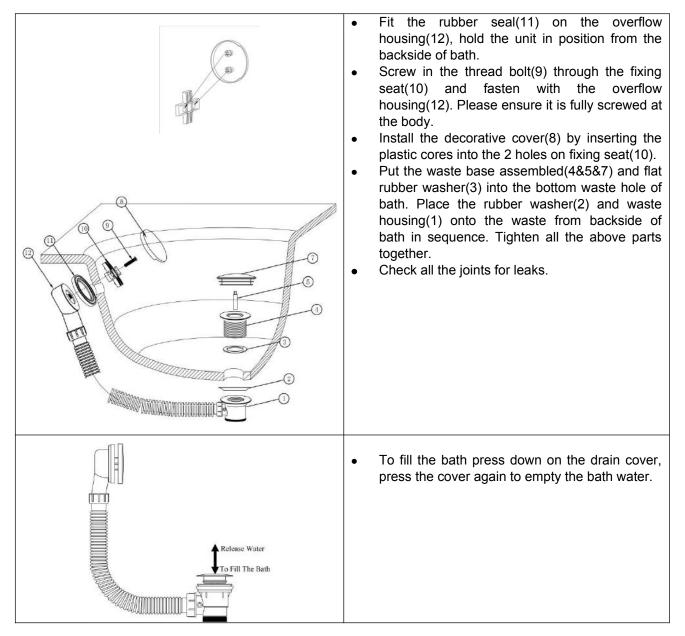
## Dimensions



# **Tools required**

Screwdriver

#### Installation



# Troubleshooting

Issues	Check
Water leak	<ul> <li>Is there damage to the rubber washer(2,3,15)</li> <li>Is there damage to the sealing ring(6)</li> <li>Is there damage to the rubber seal(11)</li> <li>Is the retaining nut(13,16) fully tighten</li> <li>Has the drain cover(7) been screwed fully onto the spring core(5)</li> </ul>

#### **Maintenance and Cleaning**

To maintain the surface of your product, wipe with a clean damp cloth and wipe dry, do not use any abrasive cleaning agents or materials.

If any harsh chemicals come into contact with the surface of the product, rinse and wipe clean immediately.

#### For more information

- visit betterbathrooms.com
- email customerservices@buyitdirect.co.uk
- call 03303903062
- write to Trident Business Park, Neptune Way, Huddersfield, HD2 1UA



Part of the BuyltDirect Group